

PROFESSIONAL STURDY TIDY

C45PRO is the professional workshop equipment that helps you make the most of your working space. Based on the new 2021 design and the technical improvements developed for the frame, it boasts an excellent quality/price ratio.

The **modular workshop equipment,** C45PRO, allows you to create your own work environment according to both the amount of space you have available and your usage requirements. This simple, flexible range based on predetermined combinations, can be expanded or changed in time. Alternatively, you can fully customize your workstation, starting with the worktops — available in stainless steel coated MDF or multi-ply wood — and supplementing them with the numerous parts and accessories you can choose from.

Tailor your work environment to suit your needs.

Make your workshop or garage look different.

Choose from the preassembled solutions or create your workstation from scratch.



THE WORKSHOP EQUIPMENT, C45, HAS CHANGED ITS APPEARANCE AND PUT ON THE BETA COLOURS!



C45PRO X

workshop equipment combination C45PRO

Combination comprising:

- Stainless steel coated MDF worktop (C45PX/3-2.0MT)
- Fixed module with 7 drawers (C45PRO M7)
- Fixed service module (C45PRO MS)
- Mobile roller cab with 7 drawers (C45PRO C7)
- Two-door tool cabinet (C45PRO AS2)
- 3 perforated tool panels (C45PRO PF)
- 3 wall-mounted cabinets (C45PRO PM)
- 3 wall brackets, wide type (C45PRO SL)
- 1 wall bracket, narrow type (C45PRO SS)

₫ 305 kg







C45PRO W

workshop equipment combination C45PRO

Combination comprising:

- Multi-ply wood worktop (C45PW/3-2.0MT)
- Fixed module with 7 drawers (C45PRO M7)
- Fixed service module (C45PRO MS)
- Mobile roller cab with 7 drawers (C45PRO C7)
- Two-door tool cabinet (C45PRO AS2)
- 3 perforated tool panels (C45PRO PF)
- 3 wall-mounted cabinets (C45PRO PM)
- 3 wall brackets, wide type (C45PRO SL)
- 1 wall bracket, narrow type (C45PRO SS)

₫ 303 kg





C45PRO AX

workshop equipment combination C45PRO

Combination comprising:

- Stainless steel coated MDF worktop (C45PX/3-2.0MT)
- Fixed module with 7 drawers (C45PRO M7)
- Fixed service module (C45PRO MS)
- Fixed two-door module (C45PRO MA)
- 3 wall-mounted cabinets (C45PRO PM)
- 3 perforated tool panels (C45PRO PF)
- 2 wall brackets, wide type (C45PRO SL)
- 2 wall brackets, narrow type (C45PRO SS)

🕯 206 kg

C45PRO AX



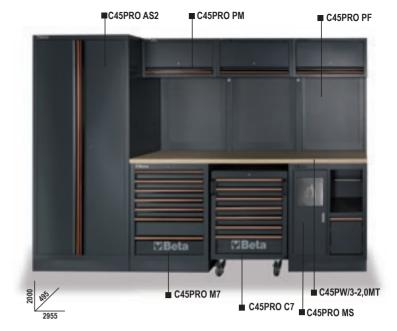
C45PRO AW

workbenches for workshop equipment combination C45PRO

Combination comprising:


- Multi-ply wood worktop (C45PW/3-2,0MT)
- Fixed module with 2 drawers (C45PRO MA)
- Fixed module with 7 drawers (C45PRO M7)
- Fixed service module (C45PRO MS)
- 3 wall-mounted cabinets (C45PRO PM)
- 3 perforated tool panels (C45PRO PF)
- 2 wall brackets, narrow type (C45PRO SS)
- 2 wall brackets, wide type (C45PRO SL)

₫ 204 kg









C45PRO BX

workshop equipment combination C45PRO

Combination comprising:

- Stainless steel coated MDF worktop (C45PX/2-1.3MT)
- Fixed module with 5 drawers (C45PRO M5)
- Fixed two-door module (C45PRO MA)
- Single-door tool cabinet (C45PRO AS1)
- 2 wall-mounted cabinets (C45PRO PM)
- 2 perforated tool panels (C45PRO PF)
- 2 wall brackets, wide type (C45PRO SL)
- 1 wall bracket, narrow type (C45PRO SS)

₫ 191 kg




C45PRO BW

workshop equipment combination C45PRO

Combination comprising:

- Multi-ply wood worktop (C45PW/2-1.3MT)
- Fixed module with 5 drawers (C45PRO M5)
- Fixed two-door module (C45PRO MA)
- · Single-door tool cabinet (C45PRO AS1)
- 2 wall-mounted cabinets (C45PRO PM)
- 2 perforated tool panels (C45PRO PF)
- 2 wall brackets, wide type (C45PRO SL)
- 1 wall bracket, narrow type (C45PRO SS)

₫ 190 kg



C45PRO DX

workshop equipment combination C45PRO

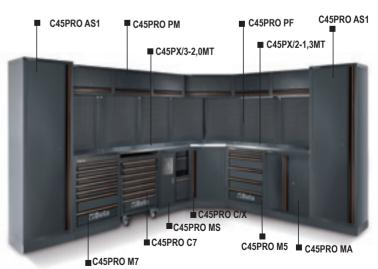
Combination comprising:

- 1 stainless steel coated MDF worktop (C45PX/3-2,0MT)
- 1 stainless steel coated MDF worktop (C45PX/2-1,3MT)
- 1 fixed module with 7 drawers (C45PRO M7)
- 1 mobile roller cab with 7 drawers (C45PRO C7)
- 1 fixed service module (C45PRO MS)
- 1 fixed module with 5 drawers (C45PRO M5)
- 1 two-door fixed module (C45PRO MA)
- 1 self-supporting complete corner with stainless steel coated MDF worktop (C45PRO CORNER/X)
- 5 perforated tool panels (C45PRO PF)
- 5 wall-mounted cabinets (C45PRO PM)
- 7 wall brackets, wide type (C45PRO SL)
- · 2 wall brackets, narrow type (C45PRO SS)
- 2 single-door cabinets (C45PRO AS1)









C45PRO DW

workshop equipment combination C45PRO

Combination comprising:

- 1 multi-ply wood worktop (C45PW/3-2.0MT)
- 1 multi-ply wood worktop (C45PW/2-1.3MT)
- 1 fixed module with 7 drawers (C45PRO M7)
- 1 mobile roller cab with 7 drawers (C45PRO C7)
- 1 fixed service module (C45PRO MS)
- 1 fixed module with 5 drawers (C45PRO M5)
- 1 fixed two-door module (C45PRO MA)
- 1 self-supporting complete corner with wood worktop (C45PRO CORNER/W)
- 5 perforated tool panels (C45PRO PF)
- 5 wall-mounted cupboards (C45PRO PM)
- 7 wall brackets, wide type (C45PRO SL)
- 2 wall brackets, narrow type (C45PRO SS)
- 2 single-door cabinets (C45PRO AS1)

₫ 568,5 kg





C45PRO EX

workshop equipment combination C45PRO

Combination comprising:

- 2 perforated tool panels (C45PRO PF)
- 2 wall-mounted cabinets (C45PRO PM)
- 2 wall brackets, wide type (C45PRO SL)
- 1 wall bracket, narrow type (C45PRO SS)
- 1 single-door cabinet (C45PRO AS1)
- Fixed module with 7 drawers and stainless steel coated MDF worktop (C45PRO M7A/X):
- 1 drawer, 1248x406 mm
- 6 drawers, 782x406 mm
- 5 drawers, 65 mm high
- 1 drawer, 145 mm high
- 1 storage compartment with intermediate shelf and door

å 174,6 kg

C45PRO EX



C45PRO EW

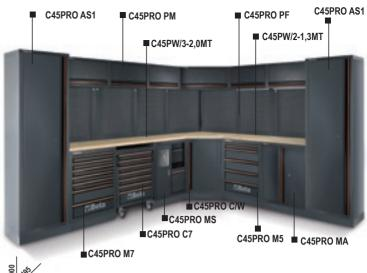
workshop equipment combination C45PRO

Combination comprising:

- 2 perforated tool panels (C45PRO PF)
- 2 wall-mounted cabinets (C45PRO PM)
- 2 wall brackets, wide type (C45PRO SL)
- 1 wall bracket, narrow type (C45PRO SS)
- 1 single-door tool cabinet (C45PRO AS1)
- Fixed module with 7 drawers and multi-ply wood worktop (C45PRO M7A/W):
- 1 drawer, 1248x406 mm
- 6 drawers, 782x406 mm
- 5 drawers, 65 mm high
- 1 drawer, 145 mm high
- 1 storage compartment with intermediate shelf and door

₫ 173,6 kg





3500 2820







C45PRO CX

workshop equipment combination C45PRO

Combination comprising:

- Worktop made of stainless steel coated MDF (C45PX/2-1.3MT)
- Fixed module with 7 drawers (C45PRO M7)
- Fixed service module (C45PRO MS)
- Single-door cabinet (C45PRO AS1)
- 2 wall-mounted cabinets (C45PRO PM)
- 2 perforated tool panels (C45PRO PF)
- 2 wall brackets, wide type (C45PRO SL)
- 1 wall bracket, narrow type (C45PRO SS)

₫ 199 kg

1 045000023 C45PRO CX

C45PRO CW

workshop equipment combination C45PRO

Combination comprising:

- Multi-ply wood worktop (C45PW/2-1.3MT)
- Fixed module with 7 drawers (C45PRO M7)
- Fixed service module (C45PRO MS)
- Single-door cabinet (C45PRO AS1)
- 2 wall-mounted cabinets (C45PRO PM)
- 2 perforated tool panels (C45PRO PF)
- 2 wall brackets, wide type (C45PRO SL)
- 1 wall bracket, narrow type (C45PRO SS)

₫ 198 kg

1 045000024 C45PRO CW


C45PRO BPX-1,3

workbenches for workshop equipment combination C45PRO

Combination comprising:

- Worktop made of stainless steel coated MDF (C45PX/2-1.3MT)
- Fixed module with 7 drawers (C45PRO M7)
- Fixed module with 5 drawers (C45PRO M5)
- 2 perforated tool panels (C45PRO PF)
- 1 wall bracket, wide type (C45PRO SL)
- 2 wall brackets, narrow type (C45PRO SS)

₫ 140 kg









C45PRO BPX-1,3

C45PRO BPW-1.3

workbenches for workshop equipment combination C45PRO

Combination comprising:

- Multi-ply wood worktop (C45PW/2-1.3MT)
- Fixed module with 7 drawers (C45PRO M7)
- Fixed module with 5 drawers (C45PRO M5)
- 2 perforated tool panels (C45PRO PF)
- 1 wall bracket, wide type (C45PRO SL)
- 2 wall brackets, narrow type (C45PRO SS)
- Z Wall brackets, rian







C45PRO BPX-2.0

workbenches for workshop equipment combination C45PRO

Combination comprising:

- Worktop made of stainless steel coated MDF (C45PX/3-2.0MT)
- Fixed module with 7 drawers (C45PRO M7)
- Fixed module with 5 drawers (C45PRO M5)
- 3 perforated tool panels (C45PRO PF)
- 2 wall brackets, wide type (C45PRO SL)
- 2 wall brackets, narrow type (C45PRO SS)

ݨ 158 kg





C45PRO BPW-2.0

workbenches for workshop equipment combination C45PRO


Combination comprising:

- Multi-ply wood worktop (C45PW/3-2,0MT)
- Fixed module with 7 drawers (C45PRO M7)
- Fixed module with 5 drawers (C45PRO M5)
- 3 perforated tool panels (C45PRO PF)
- 2 wall brackets, wide type (C45PRO SL)
- 2 wall brackets, narrow type (C45PRO SS)

₫ 156 kg







C45PRO BPW-2,0 1

C45PRO M7A/X

fixed module with 7 drawers, for workshop equipment combination C45PRO

- Stainless steel coated MDF worktop, 1360 mm long
- 1 drawer (1248x406 mm) with ball bearing slides
- 6 drawers (782x406 mm) with ball bearing slides:

5 drawers, 65 mm high

- 1 drawer, 145 mm high
- Drawer bases protected by foamed rubber mats
- · Front centralized lock
- · With vertically adjustable feet
- · Can be fitted with thermoformed trays
- 1 storage compartment with intermediate shelf and door, interior dimensions 504x424x597 mm





C45PRO M7A/W

fixed module with 7 drawers, for workshop equipment combination C45PRO

- Multi-ply wood worktop, 1360 mm long
- 1 drawer (1248x406 mm) with ball bearing slides
- 6 drawers (782x406 mm) with ball bearing slides:

5 drawers, 65 mm high

- 1 drawer, 145 mm high
- Drawer bases protected by foamed rubber mats
- Front centralized lock
- · With vertically adjustable feet
- · Can be fitted with thermoformed trays
- 1 storage compartment with intermediate shelf and door, interior dimensions 504x424x597 mm







C45PRO MWS/X

Work Station roller cab with 7 drawers and built-in waste bin

- Worktop (1680 mm) made of stainless steel coated MDF
- 1 drawer (1248x406 mm) with ball bearing slides
- 6 drawers (782x406 mm) with ball bearing slides:

5 drawers, 65 mm high

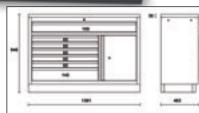
- 1 drawer, 145 mm high
- Drawer bases protected by foamed rubber mats
- Can be fitted with thermoformed trays
- Storage compartment with intermediate shelf and door, interior dimensions 504x424x597mm
- · Built-in waste bin
- Built-in paper roll support
- 4 heavy-duty swivel castors, Ø 150 mm (1 with brake)
- Front centralized lock

₫ 126 kg



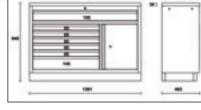


h	♣ max
65 mm	25 kg
105 mm	40 kg
145 mm	30 kg





h	♣ max
65 mm	25 kg
105 mm	40 kg
145 mm	30 kg





C45PRO MWS/W

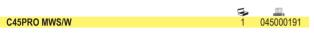
Work Station roller cab with 7 drawers and built-in waste bin

- Multi-ply wood worktop (1680 mm)
- 1 drawer (1248x406 mm) with ball bearing slides
- 6 drawers (782x406 mm) with ball bearing slides:

5 drawers, 65 mm high

- 1 drawer, 145 mm high
- Drawer bases protected by foamed rubber mats
- · Can be fitted with thermoformed trays
- · Storage compartment with intermediate shelf and door, interior dimensions 504x424x597mm
- · Built-in waste bin
- · Built-in paper roll support
- 4 heavy-duty swivel castors, Ø 150 mm (1 with brake)
- Front centralized lock

₫ 122 kg



C45PX/1-0.7MT

worktop made of stainless steel coated MDF, 680x463 mm, for workbenches for workshop equipment combination C45PRO

• Thickness: 38 mm

₫ 6 kg

1 045000101 C45PX/1-0,7MT

C45PW/1-0.7MT

multi-ply wood worktop, 680x463 mm, for workbenches for workshop equipment combination C45PRO

• Thickness: 38 mm

å 6 kg

045000111 C45PW/1-0,7MT

C45PX/2-1.3MT

worktop made of stainless steel coated MDF, 1360x463 mm, for workbench, for workshop equipment combination C45PRO

• Thickness: 38 mm

₫ 21 kg

1 045000103 C45PX/2-1,3MT

C45PW/2-1.3MT

multi-ply wood worktop, 1360x463 mm, for workbench, for workshop equipment combination C45PRO

• Thickness: 38 mm

₫ 20 kg















C45PX/3-2,0MT

worktop made of stainless steel coated MDF, 2040x463 mm, for workbench, for workshop equipment combination C45PRO

• Thickness: 38 mm

å 31,8 kg

C45PX/3-2,0MT



C45PW/3-2,0MT

multi-ply wood worktop, 2040x463 mm, for workbench, for workshop equipment combination C45PRO

• Thickness: 38 mm

🕯 30 kg



C45PRO C5

mobile roller cab with 5 drawers, for workshop equipment combination C45PRO

- 5 drawers (532x406 mm) with ball bearing slides
- 4 swivel castors, Ø 100 mm (1 with brake)
- Drawer bases protected by foamed rubber mats
- Front centralized lock
- · Can be fitted with thermoformed trays
- · Handles built into frame for improved ease of handling

₫ 46 kg



1 045000225


C45PRO C7

C45PRO C5

mobile roller cab with 7 drawers, for workshop equipment combination ${\tt C45PRO}$

- 7 drawers (532x406 mm) with ball bearing slides
- 4 steering wheels, Ø 100 mm (2 with brake)
- Drawer bases protected by foamed rubber mats
- Front centralized lock
- Can be fitted with thermoformed trays
- · Handles built into frame for improved ease of handling

₫ 50 kg







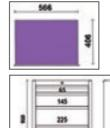
C45PRO M4

fixed module with 4 drawers, for workshop equipment combination ${\tt C45PRO}$

- 4 drawers (566x406 mm) with ball bearing slides
- Drawer bases protected by foamed rubber mats
- Front centralized lock
- · With vertically adjustable feet
- Can be fitted with thermoformed trays

₫ 45,7 kg





225



C45PRO M4



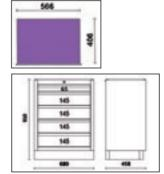
C45PRO M5

fixed module with 5 drawers, for workshop equipment combination ${\tt C45PRO}$

- 5 drawers (566x406 mm) with ball bearing slides
- Drawer bases protected by foamed rubber mats
- · Front centralized lock
- · With vertically adjustable feet
- · Can be fitted with thermoformed trays

ã 49,3 kg







C45PRO M5



C45PRO M7

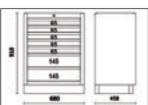
fixed module with 7 drawers, for workshop equipment combination ${\tt C45PRO}$

- 7 drawers (566x406 mm) with ball bearing slides
- Drawer bases protected by foamed rubber mats
- Front centralized lock
- With vertically adjustable feet
- · Can be fitted with thermoformed trays

₫ 54,3 kg











C45PRO M7

C45PRO M8

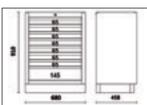
fixed module with 8 drawers, for workshop equipment combination ${\rm C45PRO}$

- 8 drawers (566x406 mm) with ball bearing slides
- Drawer bases protected by foamed rubber mats
- Front centralized lock
- · With vertically adjustable feet
- · Can be fitted with thermoformed trays

₫ 56,5 kg









C45PRO M8

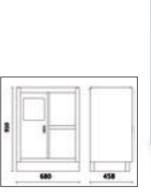


C45PRO MS

fixed service module for workshop equipment combination C45PRO

- Built-in waste bin
- · Paper roll compartment
- · With vertically adjustable feet

₫ 37 kg





C45PRO MS



C45PRO RD


fixed sorted waste collection module for workshop equipment combination C45PRO

The ideal solution for sorted waste collection (glass, paper, plastic...)

- Sturdy sheet metal frame complete with 4 containers with up-and-over door for sorting waste
- Each container is fitted with: one removable plastic bin; capacity: 25 I 4 swivel castors, Ø 60 mm
- · Supplied with kit of 4 coloured adhesive tapes
- · With vertically adjustable feet

å 80 kg



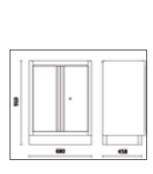


C45PRO MA

fixed two-door module for workshop equipment combination C45PRO

- · With lock
- · Vertically adjustable interior shelf
- Interior dimensions 670x420 mm
- · With vertically adjustable feet

i 29,4 kg





C45PRO MA



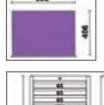
C45PRO M3A

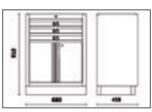
fixed module with 3 drawers and 2 doors, for workshop equipment combination C45PRO

- 3 drawers (566x406 mm) with ball bearing slides
- Drawer bases protected by foamed rubber mats
- Can be fitted with thermoformed trays
- Front centralized lock
- · Storage compartment with double door and lock (interior dimensions 670x440 mm), complete with intermediate shelf
- With vertically adjustable feet

å 40 kg









C45PRO M3A



C45PRO ML

fixed module with built-in sink, for workshop equipment combination C45PRO

Technical specifications:

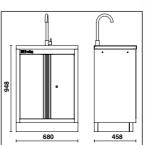
- · Stainless steel basin.
- · Supplied complete with:
- 1 mixer tap
- 1 drain unit
- 1 sink stopper
- 1 filter cap
- 1 soap dispenser

Fixed two-door module with lock:

- Useful interior dimensions 600x603x416 mm
- · With vertically adjustable feet

₫ 44 kg







C45PRO ML

C45PRO ACT

fixed module with 3 drawers and 2 built-in reels for workshop equipment combination C45PRO

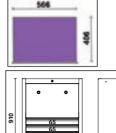
- 3 drawers (566x406 mm) with ball bearing slides
- Drawer bases protected by foamed rubber mats
- Front centralized lock
- · With vertically adjustable feet

Supplied complete with:

- \bullet 1 built-in compressed air or cold water hose reel, Ø 8 mm, length 10 m, item 1900S 8x10
- 1 built-in electrical cable reel, length 15 m, item 1844 15-H05

₫ 47 kg







C45PRO ACT




C45PRO TC

fixed reel module with 3 drawers, for workshop equipment combination C45PRO, empty

- 3 drawers (566x406 mm) with ball bearing slides
- Drawer bases protected by foamed rubber mats
- · Front centralized lock
- · With vertically adjustable feet
- Can accommodate 2 reels, to be chosen from the following:
- 2 compressed air or cold water hose reels, 8 mm, length 10 m item 1900S 8x10
- 2 electrical cable reels, to be chosen from the following items: 1843 15-H05, 1844 10-H05, 1844 15-H05, 1844 15-H07, 1845 12-H05, 1846 10-H05, 1846 10-H07 and 1846 15-H05
- 1 compressed air or cold water hose reel, 8 mm, length 10m item 1900S 8x10 and 1 cable reel to be chosen from the above-mentioned items

🕯 38 kg





🔔 max

25 kg

30 kg

65 mm

145 mm



C45PRO TC

C45PR0 T3

3-tier tool trolley, for workshop equipment combination C45PRO

- Two fixing options for middle shelf
- 4 swivel castors, Ø 100 mm (two with brakes)
- Static load capacity: 200 kg (distributed over 3 shelves)

₫ 19,2 kg





C45PRO SS

side wall brackets, narrow type, for workshop equipment combination C45PRO

• Dimensions 1420x32.5x30 mm

₫ 1,5 kg



C45PRO SS



C45PRO SL

side wall brackets, wide type, for workshop equipment combination ${\tt C45PRO}$

• Dimensions 1420x65x30 mm

🛍 2 kg



C45PRO SL




C45PRO PAS

tool wall system for workshop equipment combination C45PRO

- Aluminium shutter, vertically adjustable, with lock
- Two removable perforated tool panels
- Matches 1.3-m long workbench

₫ 48,8 kg



C45PRO PAS



C45PRO PF

perforated tool panel for workshop equipment combination C45PRO

• Dimensions 1052x614.5x24 mm

₫ 5,3 kg







C45PRO PF



C45PRO PFE

perforated tool panel for workshop equipment combination C45PRO

- Dimensions 1052x614,5x24 mm
- Can be fitted with 1 power socket (not included)

ã 5,3 kg





C45PRO PFE



C45PRO CORNER/X

self-supporting complete corner for workshop equipment combination

- · Suspended corner cabinet with gas springs, making it easier to open and close door
- 2 perforated tool panels (1052x860)
- Stainless steel corner worktop (860x860 mm)
- · Lower corner module with large storage compartment
- · With vertically adjustable feet

₫ 94 kg





C45PRO CORNER/W

self-supporting complete corner for workshop equipment combination C45PRO

- · Suspended corner cabinet with lock and gas springs, making it easier to open and close door
- 2 perforated tool panels (1052x860 mm)
- Multi-ply wood corner worktop (860x860 mm)
- Lower corner module with large storage compartment
- · With vertically adjustable feet

₫ 93 kg












C45PRO CAI/X

lower corner module for workshop equipment combination C45PRO

- Corner worktop made of stainless steel coated MDF, 860x860 mm
- · Fixed corner module with large storage compartment
- · With vertically adjustable feet

å 62 kg



C45PRO CAI/W

lower corner module for workshop equipment combination C45PRO

- Multi-ply wood corner worktop (860x860 mm)
- Fixed corner module with large storage compartment
- · With vertically adjustable feet

₫ 56 kg



C45PRO PM

wall-mounted cabinet for workshop equipment combination C45PRO

- · Cabinet length: 680 mm
- · With gas springs, making it easier to open and close door
- · With lock

₫ 10 kg



C45PRO PML

wall-mounted cabinet, long, for workshop equipment combination C45PRO

- Wall-mounted cabinet length: 1360 mm
- · With gas springs, making it easier to open and close door
- · With lock


₫ 18 kg












C45PRO AS1

sheet metal single-door tool cabinet with bracket, for workshop equipment combination C45PRO

- 4 removable, vertically adjustable shelves
- With lock
- Interior dimensions 590x430 mm
- · With vertically adjustable feet

₫ 57,5 kg





C45PRO AS1



C45PRO AS2

sheet metal two-door tool cabinet with bracket, for workshop equipment combination C45PRO

- 4 removable, vertically adjustable shelves
- With lock
- Interior dimensions 910x430 mm
- · With vertically adjustable feet

ã 80 kg





C45PRO AS2



C45STR

coloured adhesive tape for workshop equipment combination C45PRO

 allows tailoring of colour of horizontal and vertical inserts in workshop equipment combination C45PRO

	1		
	m	3	
C45STR-O/2011	30	1	045000911
C45STR-G/9006	25	1	045000912
C45STR-R/3000	25	1	045000913
C45STR-B/5015	25	1	045000914
C45STR-Y/1023	25	1	045000915
C45STR-V/6029	25	1	045000916



C45LMP

LED lamp for workshop equipment combination C45PRO - RSC55

- Length: 630 mm
- Easy to fix under wall cabinet through adhesives
- ON/OFF switch
- 570 lumens

₫ 307 g

C45LMP



PM/5C

5-tray tool holder, made of plastic, with support

- Interior dimensions of tray: 95x120 mm
- Can be used with tool wall systems C45PRO and RSC55

₫ 1,8 kg





PM/6C

6-tray tool holder, made of plastic, with support

- Interior dimensions of tray: 80x60 mm
- Can be used with tool wall systems C45PRO and RSC55

å 970 g





CP

wall-mounted bottle holder rack, made of steel

· Can be used with wall-mounted tool panels





SPC

computer wall bracket

- Matches tool wall systems RSC55 and C45PRO
- Dimensions 398x243x138 mm















